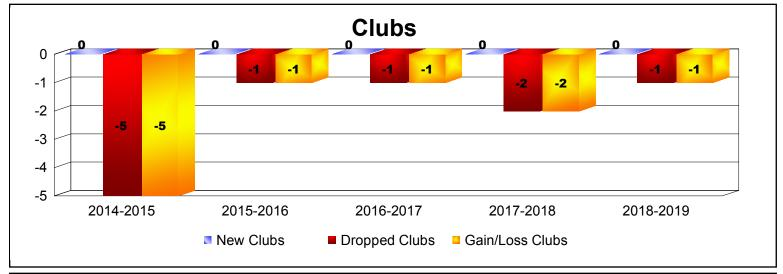
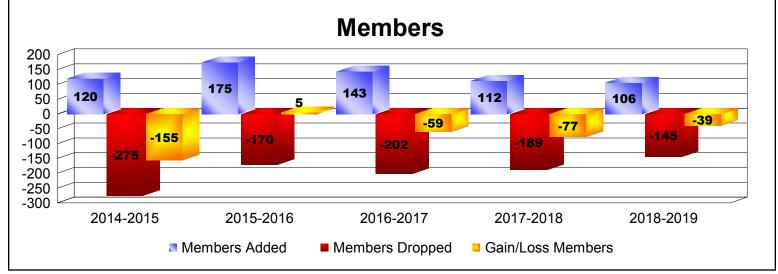
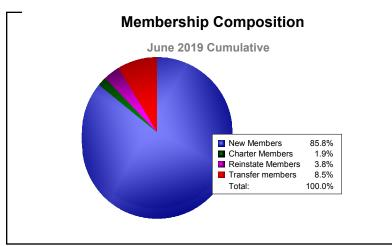
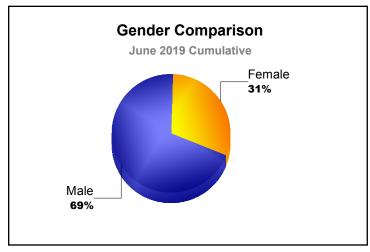
District 18 N As of June 2019 Cumulative

| Year | New Clubs | Dropped Clubs | Gain/ Loss Clubs | New Members | Charter Members | Reinstate Members | Transfer Members | Total Member Added | Total Members Dropped | Gain/ Loss Members |
|-----------|--------------|------------------|------------------------|----------------|--------------------|----------------------|---------------------|--------------------------|-----------------------------|--------------------------|
| 2014-2015 | 0 | -5 | -5 | 114 | 1 | 3 | 2 | 120 | -275 | -155 |
| 2015-2016 | 0 | -1 | -1 | 154 | 3 | 11 | 7 | 175 | -170 | 5 |
| 2016-2017 | 0 | -1 | -1 | 126 | 2 | 9 | 6 | 143 | -202 | -59 |
| 2017-2018 | 0 | -2 | -2 | 93 | 1 | 15 | 3 | 112 | -189 | -77 |
| 2018-2019 | 0 | -1 | -1 | 91 | 2 | 4 | 9 | 106 | -145 | -39 |
| Average | 0 | -2 | -2 | 116 | 2 | 8 | 5 | 131 | -196 | -65 |









MBR0065 Page 1 of 1 10/3/2019 3:10:03PM